

# Ultrasonic Cool Mist Humidifier

**USER MANUAL: PECLDHUM** 

# WARNINGS AND PRECAUTIONS



Read and save this instruction manual before operation. Failure to adhere to the following warnings can cause harm to you or the unit.

- This product can be operated by children age 8 years and older and
  persons with reduced physical, sensory, or mental capabilities or lack
  of experience and knowledge if they have been given supervision or
  instruction concerning operation of the product in a safe way and
  understand the hazards involved. Children shall not play with the
  product. Cleaning and user maintenance shall not be made by children
  without supervision.
- Place the PureBaby Ultrasonic Cool Mist Humidifier on a flat surface about 2 feet away from the floor and 4 inches away from the wall. DO NOT place the humidifier on wooden furniture that can be damaged by water.
- Be sure to turn off the product and disconnect the power adapter before cleaning the water tank.
- Close the water tank cap tightly after each refill to prevent leaks and to ensure proper mist output.
- Keep the PureBaby Ultrasonic Cool Mist Humidifier out of the reach of small children and pets.
- Place the product in a clear space that allows the mist to flow freely away from appliances that are sensitive to water.
- Always empty water and clean the water tank when the product is not in use.
- Never open or move the product while it is running.
- DO NOT use essential oils with this humidifier.
- DO NOT run the power cord under carpeting. DO NOT cover it with throw rugs, runners, or similar coverings. Arrange the cord away from foot traffic where it will not be tripped over.
- DO NOT attempt to disassemble or modify the product in any way. Doing so could result in electric shock and serious injury.
- Refill and clean the tank regularly for optimal performance.
- Unplug the product during filling and cleaning.
- The product is only to be used with the power supply unit provided with the product.

# **FCC NOTICE**

Model: PureBaby Ultrasonic Cool Mist Humidifier (PECLDHUM)

This device complies with part 18 of the FCC Rules.

Pure Enrichment 2803 S Yale St. Santa Ana, CA 92704 pureenrichment.com

The product is protected against unauthorized use. DO NOT modify it without the authorization of the manufacturer, or the user's authority to operate could be voided.

Note: This equipment generates, uses, and can radiate radio frequency energy and, if not installed and used in accordance with the instructions, may cause harmful interference to radio communications. The equipment should be maintained as discussed in this manual. Changes or modifications not expressly approved by Pure Enrichment will void the user's authority to operate the equipment. If this equipment does cause harmful interference to radio or television reception, which can be determined by turning the equipment off and on, the user is encouraged to try to correct the interference by one or more of the following measures:

- · Reorient or relocate the receiving antenna.
- Increase the separation between the equipment and receiver.
- Connect the equipment into an outlet on a circuit different from that to which the receiver is connected.
- Consult the dealer or an experienced radio/TV technician for help.

# INTRODUCTION

Thank you for purchasing the Ultrasonic Cool Mist Humidifier from PureBaby by Pure Enrichment. This adorable cloud-shaped ultrasonic humidifier and night light is the perfect addition to any nursery, playroom, or child's bedroom

# **PRODUCT FEATURES**

**Advanced Humidity Technology:** Ultrasonic technology provides 15 to 24 hours of continuous operation depending on mist control setting.

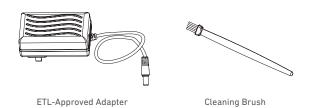
Variable Mist Control Knob: Adjust mist output to meet your comfort level.

Whisper-Quiet Operation: Silent operation is quiet enough for a nursery or child's bedroom.

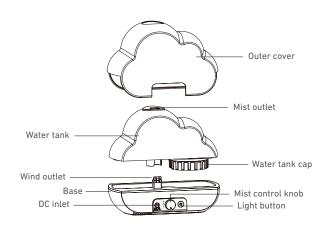
**Automatic Shut-Off:** Safety feature turns humidifier off when the water level is low or the water tank is removed.

**Color-Changing Night Light:** Unique cloud-shaped night light creates a tranquil ambiance that supports relaxation and a restful night's sleep.

# **ACCESSORIES:**



# PRODUCT DIAGRAM



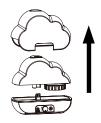
# PRODUCT SPECIFICATIONS

Power	100-240V, 50/60Hz,12W
Size	9.8" W x 5.6" D x 6.8" H
Weight	1.6 lbs
Water Tank Capacity	1.8 liters
Coverage	Up to 250 ft <sup>2</sup>
Mist Output	Max. 120±20% ml/hr
Run Time*	15 hours (high); 24 hours (low)
Mist Setting	Variable Mist
Light Settings	Fixed or Rotating Colors
LED Lights	Rainbow-spectrum lights
	(Red, Pink, Orange, Green, Yellow, Purple,
	Blue & More)

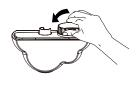
5

<sup>\*</sup>Run time may vary depending on water quality and room temperature.

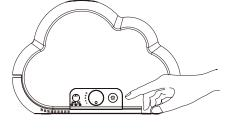
#### SETTING UP THE HUMIDIFIER



1. Remove the outer cover and water tank.



2. Twist the water tank cap counterclockwise to open.



Rotate 🔾 to control the humidifier and mist:

OPERATING THE HUMIDIFIER

- Rotate the knob clockwise to turn on the mist and adjust the mist level from minimum to maximum.
- Rotate the knob counterclockwise to adjust the mist level from maximum to minimum until the mist shuts off completely.

Press 😵 to control the soft glow night light:

- 1st press: Turn on the color-changing night light.
- 2nd press: Set the light on your favorite color when it appears in the rotation.
- 3rd press: Turn off the night light.

#### NOTE:

- The mist and light buttons function independently. You can use the night light without turning on the humidifier and vice versa.
- The humidifier will power off automatically when the water runs out, and the light will flash red three times. Refill the water tank to continue using.
   The mist control knob should be switched to the off position first. Then, turn the product on and choose a mist setting.



3. Fill the tank with water.

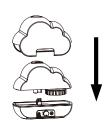


4. Twist the water tank cap

clockwise until securely fastened.

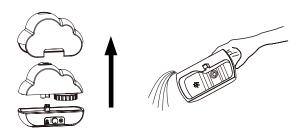
6. Connect the AC power adapter.

6



5. Place the water tank back on the base. A beep will sound when the tank is properly placed. Then, put the outer cover back on the tank

## **CLEANING & MAINTENANCE**



Turn the power OFF and unplug the unit from the electrical outlet. Lift off the outer cover and water tank.

**Base:** Pour the excess water out of the unit. Wash out the unit with fresh water using the cleaning brush and a soft cloth as needed. Do not submerge the base of the unit into water, or allow water to enter inside the dry air exhaust port.

Water tank: Empty the water tank. Remove the mist nozzle and clean the mist tube with fresh water and a bottle cleaning brush (not included).

Outer surface of the unit: Wipe the surface of the unit with a soft cloth if needed. If you notice an accumulation of water during usage, reduce humidity and dry outer surface with a cloth.

**Descaling:** Depending on usage and water type, cleaning to remove scale may be required weekly or every other week to optimize unit performance. If you live in a hard water area, we recommend distilled water for your humidifier to help reduce the buildup of minerals or white dust. Do not clean the unit or water tank with harsh detergents or cleaning chemicals. Use vinegar instead.

Using a Decalcification Cartridge: A decalcification cartridge or humidifier cleaner capsule (sold separately) may be used to keep the tank free of hard mineral deposits. We recommend Pure Enrichment's Humidifier Decalcification Cartridge Filter (Model No.: PECLDDCAL). To purchase, visit pureenrichment.com.

8

## **END OF SEASON STORAGE**

Follow the Cleaning and Maintanence instructions when the humidifier will be stored at the end of the season. Dry the humidifier completely before storing. DO NOT store with water inside the base or water tank. Pack the unit in its original box and store in a cool, dry location.

NOTE: IF YOU EXPERIENCE A PROBLEM, DO NOT ATTEMPT TO OPEN THE MOTOR HOUSING BY YOURSELF. DOING SO MAY VOID YOUR WARRANTY AND CAUSE DAMAGE TO THE HUMIDIFIER OR PERSONAL INJURY.

# **TROUBLESHOOTING**

If you are having problems with your humidifier, see if one of the solutions below can resolve the problem before contacting the manufacturer.

PROBLEM	SOLUTION
Unit not working when unit has power	No water in water tank - Refill the water tank.  Water tank position is not right - Replace the water tank to the right position until you hear a beep sound and see water goes down to base.
No beep sound is heard when attaching the water tank	Water tank position is not right — Readjust the water tank into the correct position (you should hear a beep sound).  No power - Unplug and then reconnect the power adapter (you should hear a beep sound).
No beep sound is heard when plugging in the adapter	Adapter is defective – Replace the adapter.
No mist or low mist when unit is working	Too much water in base tank – Empty the water in base and re-operate.  No water in tank – Refill water tank and reattach it to the correct position.  Dirty ultrasonic disc – Clean the disc.  Air inlet blocked – Put the unit on clean, flat, and hard surface for steady mist flow.
Bad smell of mist	<b>Dirty water or unit</b> - Clean the unit completely, and refill with clean water.
Red light flashing	Low water level – Unplug from power and refill the water tank.

# WARRANTY

PureBaby comes with an industry-leading 5 Year Warranty that begins on the date of purchase.

The warranty applies to the humidifer, night light, and necessary parts and labor relating thereto. The warranty does not apply to damage resulting from failure to follow the operating instructions, accidents, abuse, alterations, or disassembly by unauthorized individuals.

# PRODUCT REGISTRATION

To ensure your full warranty, and to receive product updates and streamlined customer support, remember to register your product at:

pureenrichment.com/productregistration

# **ARE YOU 100% SATISFIED?**

If you have product questions or concerns, don't hesitate to contact us directly at:

Email: help@pureenrichment.com Phone: (657) 275-3737 (Available Monday-Friday, 8am-5pm PST)

Pure Enrichment has an award-winning warranty, exchange, and customer service program that guarantees hassle-free solutions to any issue you might have within 24 hours!

Thank you for purchasing the PureBaby Ultrasonic Cool Mist Humidifier.

